



The high capacity, versatile heavy duty Colt 1600 scalper is designed to work in primary and secondary screening applications such as guarry and mining, construction demolition waste, sand, gravel, compost, top soil and coal.

The plant has the capacity to process at a rate of up to 600 tonnes per hour and can be fed either by a tracked mobile crusher, shovel or an excavator. The machine is available with dual power technology giving flexibility to be powered by an external power supply or the standard on-board engine.

1 HOPPER

7m³ (9.16 yd³)

4

CONVEYORS

- Midgrade Conveyor: 800mm
- Oversize Conveyor: 1200mm

2 SCREEN

- 4.8m x 1.53m (16' x 5') Double deck screen

- Optional Spaleck Screen

5

COLT

CONTROL SYSTEM



VARIABLE SPEED ON FEEDER, MIDGRADE AND OVERSIZE AS **STANDARD**



LAYOUT AND ABILITY **TO CONVERT TO 2 WAY SPLIT**

ENGINE OPTIONS

3

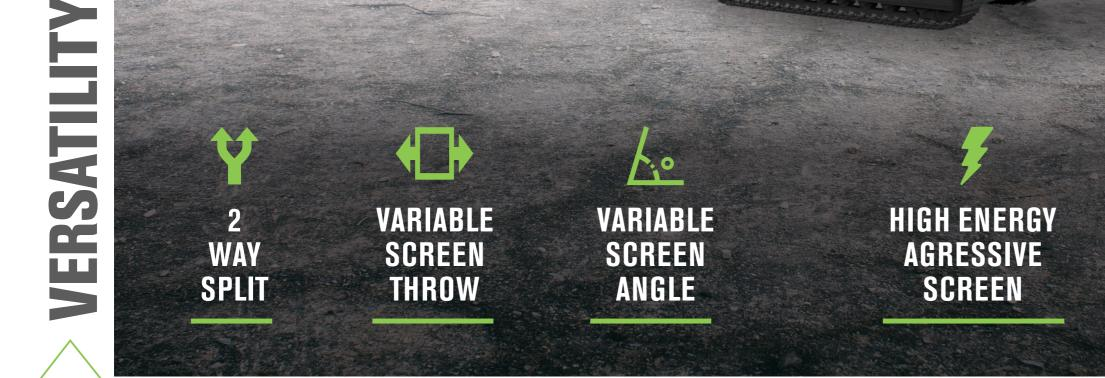
- Tier 3 / Stage IIIA CAT C4.4 83kW
- (131hp) @1800rpm
- Stage IIIA (Europe Only) CAT C4.4 98kW (131hp) Constant Speed
- 82kW (110hp) @1800rpm
- Simple to operate



www.terex.com/EuaQuip

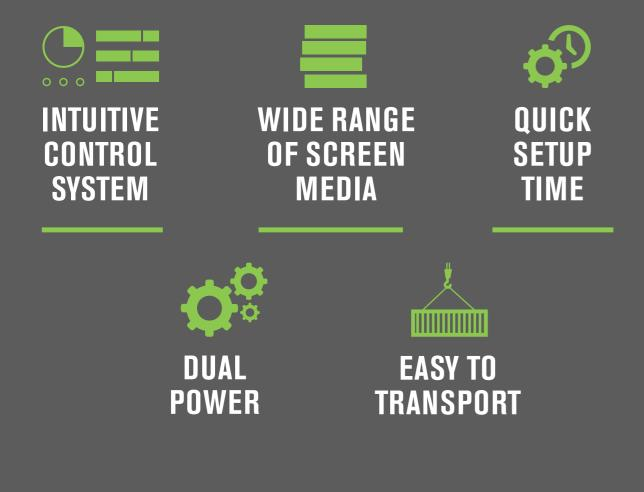
-

COLT



REVERSIBLE SIDE CONVEYORS/CONFIGURABLE DISCHARGE





DIMENSION Single shaft & spaleck Triple shaft A 13*-19* 10* B 4716 MAX 4060 C 3726 MAX 3062 MIN 0 D 19*-24* 16*

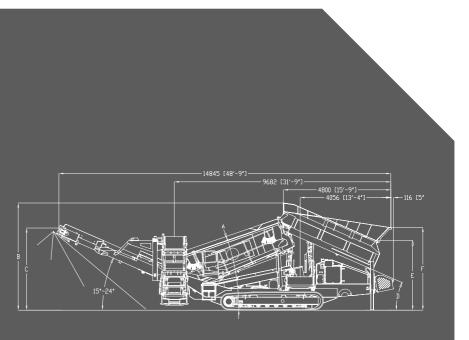
 C
 3726 MAX 3062 MIN

 D
 19*-24*
 16*

 E
 3026 MAX 2925 MIN

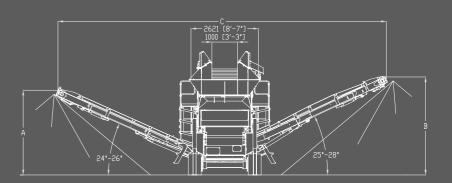
 F
 3692 MAX 3605 MIN

Extended chassis option will add 300mm to 310 tra and 200mm to HD tracks * Heavy duty tracks will add 85mm

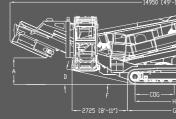


DIMENSION (MM)	STANDARD Conveyors	TELESCOPIC Conveyors
A (*)(**)	3379 MAX 3193 MIN	3972 MAX 3910 MIN
B(•)(••)	3977 MAX 3708 MIN	4791 MAX 4436 MIN
C	12720 MAX 12502 MIN	15846 MAX 14638 MIN

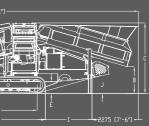
xtended chassis option will add 300mm to STD tracks ind 200mm to HD tracks leavy duty tracks will add 85mm

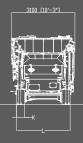


MENSION (MM)	STD TRACKS	HD TRACKS
A'	1220mm	1305mm
B	1234mm	1319mm
C.	3359mm	3444mm
D	STD CHASSIS 11" Ext chassis 17"	STD CHASSIS 12" EXT CHASSIS 18"
E'	505mm	590mm
F	400mm	485mm
G	3975mm	4610mm
H	3290mm	3840mm
I	2916mm	2285mm
J	STD CHASSIS 12 [°] Ext chassis 21 [°]	STD CHASSIS 16" Ext chassis 21"
K	400mm	500mm
L	2630mm	2820mm



Extended chassis option will add 300mm to STD tracks and 200mm to HD tracks





COLT 1600 DIMENSIONS

200 Coalisland Road, Dungannon, Co. Tyrone, BT714DR **Tel:** +442887718500 Email: evoquip@terex.com

f **y D** @ in terex.com/EvoQuip

The material in this document is for information only and is subject to change without notice.

Terex assumes no liability resulting from errors or omissions in this document, or from the use of the information contained herein. Due to continual product development we reserve the right to change specifications without notice.

Photographs are for illustrative purposes only, some or all of the machines in the illustrations may be fitted with optional extras. Copyright 2019 Terex GB Limited. Published and Printed in October 2019.